Pl Server - 19" enclosures

The PI server enclosure range has been designed to complement our original PI Data enclosure and to accommodate the requirement of a cost effective server cabinet solution. This product is available for delivery next day and can be supplied in a fully assembled or flat packed format. Full choices of complementing colours are also available.

PI server enclosure

Manufactured from 2mm steel the PI server range can accommodate all of today's data centre requirements and allows a static loading of 750kgs to be used. This range of enclosures can be supplied with a choice of cladding options including mesh single piece, mesh wardrobe or glass doors. The internal mounting profiles have been designed to accommodate all of today's server manufacturers products and with the use of the mid profiles supplied and number of different depths of products can be accommodated within the one enclosure.



Typical applications

- Data centres / comms rooms
- I9" Server equipment housing
- Communication systems
- Structured cabling / multi vendor installations

Standard features

- Lever latch lock with 3 point locking system
- 65% airflow mesh front and rear doors
- Lockable side panels with high and low level venting
- Fully adjustable 'vendor neutral' 19'' mounting profiles
- Mid style multiple depth mounting profiles
- Raised and vented top cover with cable entry
- Open base design
- Vertical cable management (800mm wide only)
- Earth bonding kit
- Full range of complementing accessories
- Transport castors
- Supplied assembled or in flat pack option

Benefits and additional features

- Multiple door configurations available
- Configurable roof options to cater for overhead cable installations
- Base filler plate option to maintain security
- Full range of airflow management accessories
- High density power and cooling options








PI server enclosure

The PI server enclosure range has been recently complemented with a 1200mm deep range to meet the new requirements of high density power distribution and cooling requirements. This product is readily available and can accommodate all of the standard PI server options. The standard configuration

of this cabinet provides multiple cable entry positions and can also be partnered with cold aisle and overhead race way solutions.

Multiple roof access points



Lever latch locking mechanism



Vendor neutral adjustable mounting profiles

Vented side panels top and bottom



Bolted steel frame chassis with high load capacity



A full range of door variants are available





Security options

- Lever latch 3 point locking system
- Individual and unique key variants
- Combination locking solutions
- Network controlled and proximity electronic locking systems







PI Server - 600mm enclosures



Model shown: CAB42610/SVR

SPECIFICATION & ORDERING CHART

600mm wide enclosures

Product Code	U height	Width (mm)	Depth (mm)	Height (mm)	Weight (kg)
CABI2610-SVR	12	600	1000	745	0
CAB18610-SVR	18	600	1000	1010	0
CAB27610-SVR	27	600	1000	1410	110
CAB27612-SVR	27	600	1200	1410	120
CAB42610-SVR	42	600	1000	2080	170
CAB42612-SVR	42	600	1200	2080	180
CAB45610-SVR	45	600	1000	2210	175
CAB45612-SVR	45	600	1200	2210	180
CAB47610-SVR	47	600	1000	2210	176
CAB47612-SVR	47	600	1200	2210	190

* I 200mm deep options carry a 5-7 day lead time



Flat pack option



01923 698230 | sales@prismenclosures.co.uk | www.prism-online.co.uk





in

PI Server - 800mm enclosures



Model shown: CAB42810/

SPECIFICATION & ORDERING CHART

800mm wide enclosures

Product Code	U height	Width (mm)	Depth (mm)	Height (mm)	Weight (kg)
CAB27810-SVR	27	800	1000	1410	115
CAB27812-SVR	27	800	1200	1410	125
CAB42810-SVR	42	800	1000	2080	175
CAB42812-SVR	42	800	1200	2080	155
CAB45810-SVR	45	800	1000	2210	180
CAB45812-SVR	45	800	1200	2210	195
CAB47810-SVR	47	800	1000	2210	180
CAB47812-SVR	47	800	1200	2210	195

* 1200mm deep options carry a 5-7 day lead time





Flat pack option

Related accessories



Castors and feet



Cable management







Door variants






PI Server - Door variants

The PI server range of enclosures are supplied with industry standard mesh doors and vented side panels however there are a number of alternatives which can be provided to meet individual client requirements.

Steel mesh door







Part codes Product code

Product code	U Height
FD/RD276-MESH-LL	27U
FD/RD278-MESH-LL	27U
FD/RD426-MESH-LL	42U
FD/RD428-MESH-LL	42U
FD/RD456-MESH-LL	45U
FD/RD458-MESH-LL	45U
FD/RD476-MESH-LL	47U
FD/RD478-MESH-LL	47U

- Lever latch lock fitted as standard
- 65% mesh insert to allow increased heat disapation
- 3 point locking upgrade available
- Additional locking options available
- Quick release hinge mechanism

Wardrobe style doors





Mesh



Lever latch lock

Part codes

Product code	U Height
WARD276-MESH-LL	27U
WARD278-MESH-LL	27U
WARD426-MESH-LL	42U
WARD428-MESH-LL	42U
WARD456-MESH-LL	45U
WARD458-MESH-LL	45U
WARD476-MESH-LL	47U
WARD478-MESH-LL	47U

- Lever latch lock fitted as standard
- 3 point locking mechanism as standard
- Solid and glass options available on request
- Additional locking options available
- Quick release hinge mechanism
- Designed for increased cabinet access



PI Server - Door variants

Glass door





6

Recess for badge



Slam latch lock

Part codes

Product code	U Height
FD276-SVR	27U
FD278-SVR	27U
FD426-SVR	42U
FD428-SVR	42U
FD456-SVR	45U
FD458-SVR	45U
FD476-SVR	47U
FD478-SVR	47U

- Slam latch lock fitted as standard
- Toughened smoked glass
- Quick release hinge system
- Additional locking options available

Lift out panel





Cam lock



Venting

Part codes

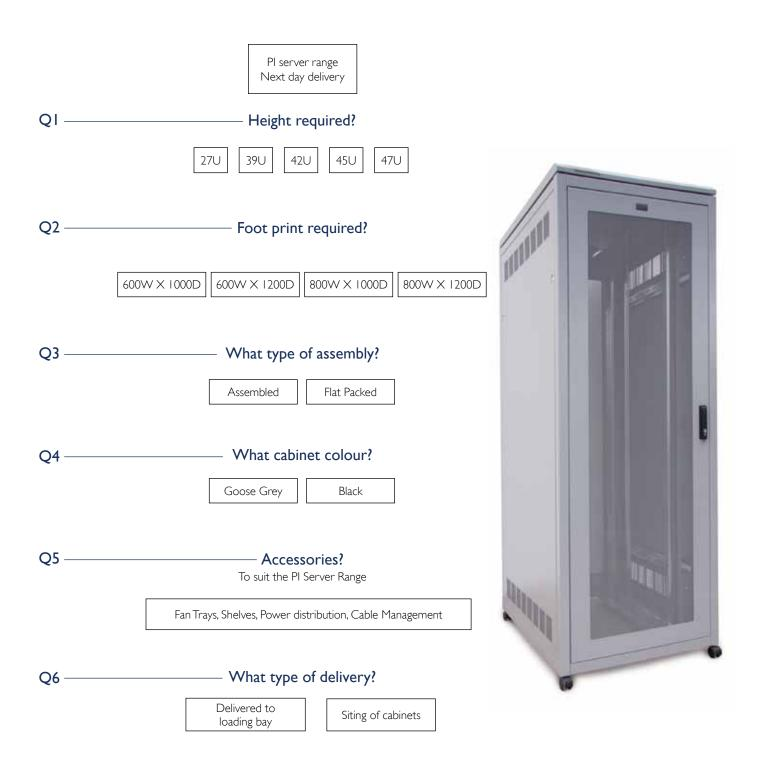
Product code	U Height
LOP2710-SVR	27U
LOP2712-SVR	27U
LOP4210-SVR	42U
LOP4212-SVR	42U
LOP4510-SVR	45U
LOP4512-SVR	45U
LOP4710-SVR	47U
LOP4712-SVR	47U

- Cam locks fitted as standard
- Low and high level venting to provide heat disapasion
- Additional locking options available
- Quick release hinge mechanism



Enclosure buying guide - PI server range

When choosing the correct specification of enclosure for the correct environment there are a number of key points which require clarification. To assist with this process Prism have provided a specification flow chart for each range to ensure the key factors are covered. This will enable Prism to configure a standard enclosure to meet your exact requirements.





07

